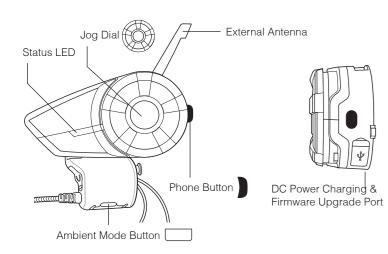
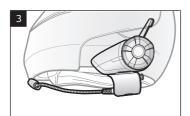
20S Quick Start Guide





mouth



Power On/Off Jog Dial 1"

Phone

Button







_

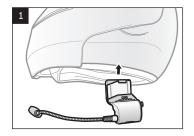
	🗲 🗭 Тар
Ambient Mode Button	Double Tap

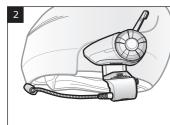
press

Bluetooth Pairing Phone, MP3 and GPS

Select Sena 20S

Installation





Button Operation

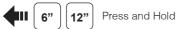
Microphone Direction

fin —

Tap Tapping











3

Mobile Phone





Phone Button Answer



🗲 🕇 Tap

End

Phone Button





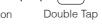
Voice Dial

Phone Button





Speed Dial





Reject





Jog Dial



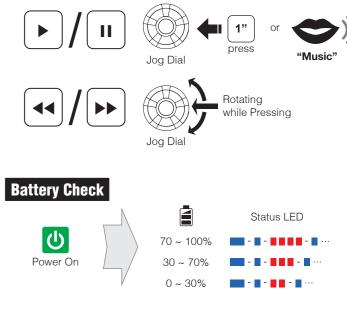
Call Transfer

4II 2" press



press

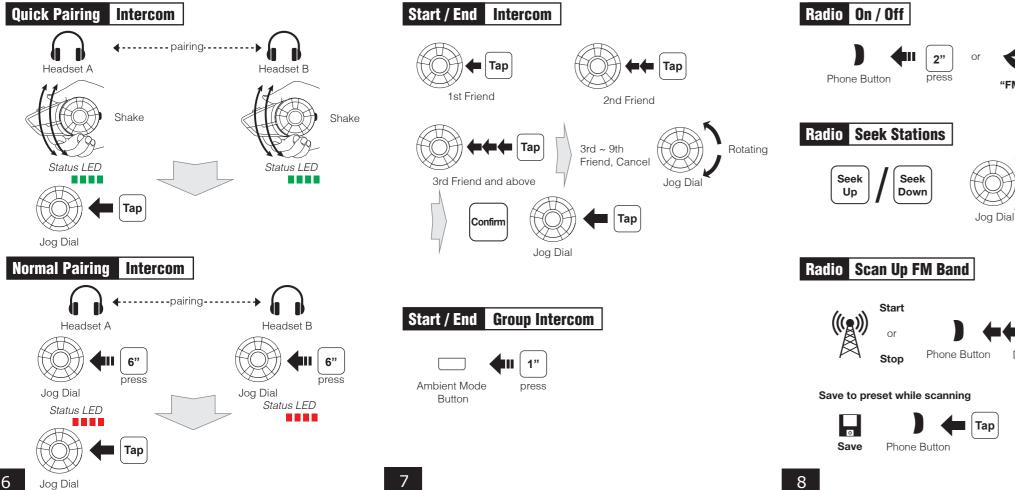




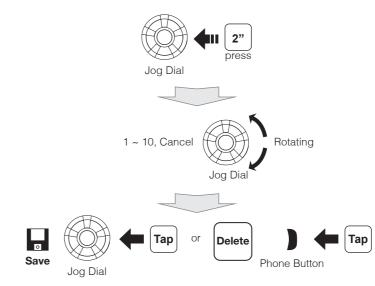
Configuration Menu

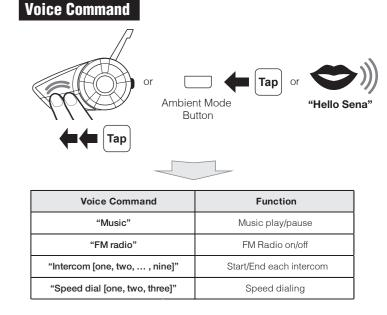


There is Universal Intercom Pairing in the Configuration Menu.

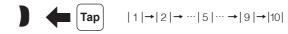


Radio Save or Delete Preset





Radio Move to Preset Station



Phone Button

A full version of the manual is downloadable at www.sena.com.

Sena Technologies, Inc.



www.sena.com Customer Support : support.sena.com Tel: 408-300-9797 E-mail: support@sena.com

 \frown

"FM Radio"

Double Tap

Rotating

while Pressing